

Athlete Name

Jemma Erdev

Ferryn Tours

Leah Kooyman

Kari Hanekom

Zekhethelo Fakude

Lily Andela

Jessica Fitschen

Aline Schloemann

Talya van der Velde

2023 SANCF Nationals 29th September to 3rd October

DOOLD	LI.
OVERALL	
amala –	

U13-Youth	C	Fen	nal	e
	2010	/2011		

Province

GAU

WC

WC

WC

GAU

WC

GAU

WC

KZN

YOB

emale	
	TOP
Number	T# TAtmp

Zone 2

Z2 Atmp

Z2 #

Position Z1 Atmp

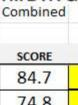


FINALS

QUALI

QUALI

QUALI



	SCORE
FINALS	84.7
FINALS	74.8
FINALS	54.5
FINALS	34.5
FINALS	9.8

14.9

5.0

5.0

74.8	- 1
54.5	
34.5	
9.8	
4.8	

2
3
4
5
6
7

RANK



Addison None

NCF BOULDER **OVERALL**

2023 SANCF Nationals

29th September to 3rd October

U13-Youth C	Ma	ale	TOP

C	Male	7.0
2010/2011		22 22

Z

one 2

Zone 1

Position

Combined CCORE

Athlete Name	Province	YOB	Number	1 #	T Atmp	Z2 #	Z2 Atmp	21 #	Z1 Atmp			SCORE	RANK
Caleb Wintermeyer	EC	2011	100	3	9	4	10	4	7	1	FINAL	84.4	1
Francis Stewart	EC	2011	106	3	4	3	4	3	4	2	FINAL	74.9	2
Anton Redelinghuys	GAU	2010	097	2	8	3	10	3	8	3	FINAL	59.3	3
Juandré Combrinck	GAU	2011	101	1	1	1	1	2	2	4	FINAL	30.0	4
Ewan Floyd	GAU	2011	105	0	0	0	0	3	8	5	FINAL	14.5	5
Oliver Berndsen	WC	2010	095	0	0	0	0	3	11	6	FINAL	14.2	6
Christian Holden	EC	2011	103	1	10	2	15	4	17	7	QUALI	43.7	7
Matthew Walland	EC	2011	102	0	0	2	8	3	5	8	QUALI	24.4	8



Athlete Name

Ilke Pepler

Farron Smith Maia Davies

Tiffany Bouwer

Sara Adams

Annelien le Roux

Jessica Walland

Sophie Stewart

Senva Naidoo

Reese Weideman

Amélie Yvonne Mever

Cristal Lucia Alves Pietribiasi KZN

Tyra Nhleko

ROLLI DER

Zone 2

72 Atmp

Z2 #

2023 SANCF Nationals

29th September to 3rd October

Position

Zone 1

Z1 Atmp

Z1 #

OVE	DALL	
<u>OVE</u>	KALL	

U15-Youth B Female

Number

2010/2011

YOB

Province

WC

WC

WC

GAU

WC

WC

EC

EC

KZN

KZN

KZN

GAU

TOP

T Atmp

T #

RANK

Combined

SCORE

99.7

84.8

59.8

39.6

35.0

15.0

29.6

29.4

24.0

18.6

14.8

14.0

0.0

FINALS

FINALS

FINALS

FINALS

FINALS

FINALS

QUALIS

QUALIS

QUALIS

QUALIS

QUALIS

QUALIS

QUALIS



Kyle Engelbrecht

James Shallcross

Seth Anton Pretorius

Ross Wuite

Christopher McGowan

BOULDER

2023 SANCF Nationals

Position

Zone 1

29th September to 3rd October **OVERALL**

7one 2

OT2-Aontu R Mai	C
2010/2011	

GAU

KZN

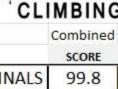
KZN

KZN

GAU

le	

INJURED



34.6

24.4

39.0

24.3

19.8

FINALS

FINALS

QUALIS

QUALIS

QUALIS

RANK

		2010/2011					:26					Combined
Athlete Name	Province	YOB	Number	Т#	T Atmp	Z2 #	Z2 Atmp	Z1 #	Z1 Atmp			SCORE
Patrick Bartleet	WC	2008	075	4	6	4	6	4	4	1	FINALS	99.8
Ben Gibson-Taylor	KZN	2009	089	2	7	2	7	4	9	2	FINALS	59.2
Adam John Watson Preston	GAU	2009	084	2	5	2	5	3	5	3	FINALS	54.7
Axel Janata-Burns	WC	2009	088	1	2	3	7	4	5	4	FINALS	49.5



Athlete Name

Ariane Janata-Burns

Dominique Sweeney

Shakira Fredericks

Caitlin Bouwer

Mila Blaine

Jade Voot

Arielle Coetzer

Imogen Preston

Samantha Goodwin

Alondwe Inganathi Bhani

2010/2011

YOB

2006

2007

2007

2007

2007

2006

2007

2007

2006

2007

Province

WC

GAU

WC

KZN

WC

GAU

KZN

IND

IND

KZN

Number

047

049

064

053

061

044

060

058

042

065

OVERALL

FINALS

T Atmp

4

0

0

0

0

0

0

0

0

0

TOP

T #

3

0

0

0

3

13

4

2023 SANCF Nationals

29th	Septen	nber to 3	October	*
				q

29th	Septeml	oer to 3 rd	October

25.0

24.8

14.0

5.0

4.7

RANK

2

3 4

4

6

7

8

9

10

						CLIM	ĺ
Zoi	ne 2	Zo	ne 1	Position	Position		
				after	after	Combined	
Z2 #	Z2 Atmp	Z1 #	Z1 Atmp	qualify	Finals	SCORE	
4	6	4	5	1	1	84.7	
2	3	3	4	2	2	39.8	
2	5	3	4	3	3	39.6	
1	1	2	4	4	4	29.8	
1	1	2	4	4	4	29.8	
31.5-		1,000,000	7.00		0.000	SALES WAS STOLEN	۰

6

8

9

10

6

9



2023 SANCF Nationals

29th September to 3rd October

OT/ IOUCII/(IVIGIC	U17	Youth	A Ma	le
--------------------	-----	-------	------	----

Zone 2

Zone 1

Position after qualify

Position

FINALS

after

Finals

Combined

49.4

OII	Touth A Ivial	C
	2010/2011	

Province

WC

GAU

WC

GC

EC

EC

EC

GAU

WC

IND

WC

WC

GAU

KZN

KZN

KZN

K7N

KZN

KZN

KZN

Athlete Name

Nicholas Allan

Favzan Adroos

Sebastian van Wyk

Tiaan le Roux

Joe Johnson

John Stucken

Victor Ellis

Nkosinathi Cele

Thomas Steward

Jason Framus

Anesu Chipindu

Carson Graham

Cole Daniel Crause

Mohammed Razeen Suleman

, ,	IVIC	
010/201	1	
УОВ	Number	

T# **FINALS FINALS**

T Atmp

TOP

Z2 #

Z2 Atmp

Z1 #

Z1 Atmp

59.9

SCORE RANK 84.5 84.6

Nicolaus Stewart Ferdinand Weich Marnus Lombard Michael McGowan Stephen Bartleet Leon Lombard

37.9 34.8 34.3 24.7 23.9

14.8

14.3

9.0

4.7

4.7

4.6

0.0

49.0 48.9 44.1 38.9



2004

2005

2004

017

027

016

FINALS

FINALS

FINALS

WC

WC

WC

Rauen Krohn

Cara Pepler

Beatrix Mills

TOP

T Atmp



Zone 2

Z2 Atmp

Z2 #



Z1 #

4

4

Zone 1

Z1 Atmp

Position Position

after

Finals

after

qualify



44.6

80.0

m	bii	ne	d	

ined	
RE	ı

nbined	
CORE	
999	

d	
	RA
	1

RANK	
1	

RANK	
1	
3	



Luke Westman

Kai Samuelsson

Joseph Gibbon

Daniel Ryan Hill

Haddon Gooch

Ethan Vernon

Tatenda Sibanda

Meshailin Govinden

Jordan Purdy

Samuel Nel

Seth Donald

BOULDER

2023 SANCF Nationals 29th September to 3rd October

OVERALL

	OVL	IVALL
U19-Junior	N/a	Δ

7or	ne	2	

Zone 1

Z1 #

Position after

Finals

Combined

2010/2011 Athlete Name Number Province YOB Jack Burningham WC

GAU

WC

WC

WC

IND

IND

EC

IND

WC

KZN

KZN

FINALS

T#

TOP

T Atmp

Z2 #

Z2 Atmp

Z1 Atmp

Position

after

qualify

SCORE RANK 99.6 69.6 59.1 44.7

44.6

44.3

39.8

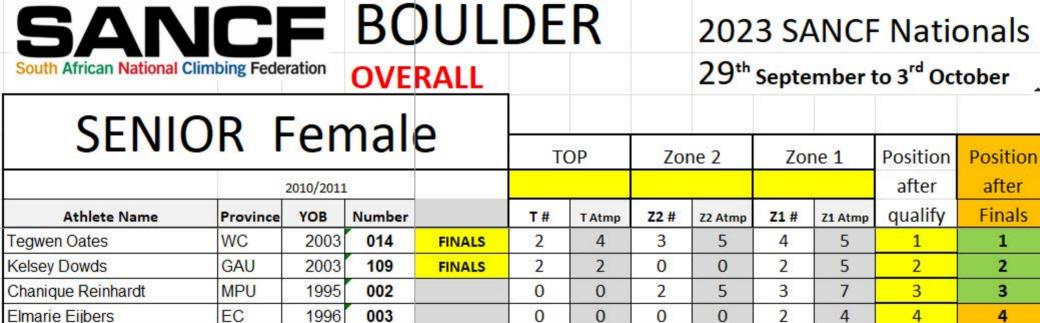
39.7

39.1

34.5

29.6

14.0



after

Combined

SCORE

64.8

59.7

29.4

9.8

RANK

1

2

3

South African National Climbing Federation **OVERALL** SENIOR Male TOP 2010/2011 Athlete Name YOB T# Province Number WC 2003 108 FINALS

2003

011

EC

Matthew Grunewald

2023 SANCF Nationals 29th September to 3rd October AK770

8

7

8

0.0

Position Position Zone 1

7one 2

after after Combined qualify Finals Z2 # Z1 # T Atmp Z2 Atmp Z1 Atmp SCORE

RANK 99.9 Luke Eberhard

Tony Flynn	WC	2000	007	FINALS	3	5	4	7	4	6	3	2	84.7	3
Alistair Stubbs	GAU	2002	009	FINALS	3	3	4	5	4	4	2	3	84.9	2
Damien Blokker	WC	2000	006		2	3	4	5	4	5	4	4	69.9	4
Josh Greaves	GAU	2000	005		2	4	4	4	4	4	5	5	69.8	5

Tony Flynn	WC	2000	007	FINALS	3	5	4	1	4	ь	3	2	84.
Alistair Stubbs	GAU	2002	009	FINALS	3	3	4	5	4	4	2	3	84.
Damien Blokker	WC	2000	006		2	3	4	5	4	5	4	4	69.

6 59.9

0

0

Ethan Pearman 2003 6 GAU 013 3 3 4

no show

6

Zarier Bardien WC 1997 004 14.8



Jade Vogt

Arielle Coetzer

Imogen Preston

Elmarie Eijbers

Samantha Goodwin

Alondwe Inganathi Bhani

2023 SANCF Nationals

AV7570

QUALIS

QUALIS

QUALIS

QUALIS

QUALIS

QUALIS

25.0

24.8

14.0

9.8

5.0

4.7

South African National Climbing Federation	OVERALL	2
ODEN /1117/1110	(Conjor)	

29th September to 3rd Oc	ctober

OPEN (O1//O19/Senior)					8	~7L\\\\\\								-1111
0. 1. (0	1,,0	10/	Jenne	, ,	T	TOP		Zone 2		ne 1	Position			
		2010/2011										Combined		
Athlete Name	Province	YOB	Number		T #	T Atmp	Z2 #	Z2 Atmp	Z1 #	Z1 Atmp	7		SCORE	RANK
Rauen Krohn	WC	2004	017		2	4	3	7	4	7	1	FINALS	64.6	1
Ariane Janata-Burns	WC	2006	047		2	6	3	8	4	4	2	FINALS	64.5	2
Tegwen Oates	WC	2003	014		1	4	2	8	4	21	3	FINALS	43.1	3
Cara Pepler	WC	2005	027		1	1	1	1	3	6	4	FINALS	34.7	4
Beatrix Mills	WC	2004	016		0	0	1	2	2	3	5	FINALS	14.9	5
Kelsey Dowds	GAU	2003	109		0	0	0	0	3	8	6	FINALS	14.5	6
Caitlin Bouwer	GAU	2007	049		1	1	2	3	3	4	7	QUALIS	39.8	7
Mila Blaine	WC	2007	064		1	1	2	5	2	1	Q	CHALLS	39.6	Q

Rauen Krohn	WC	2004	017		2	4	3	1	4	/	1	FINALS	64.6	1
Ariane Janata-Burns	WC	2006	047		2	6	3	8	4	4	2	FINALS	64.5	2
Tegwen Oates	WC	2003	014		1	4	2	8	4	21	3	FINALS	43.1	3
Cara Pepler	WC	2005	027		1	1	1	1	3	6	4	FINALS	34.7	4
Beatrix Mills	WC	2004	016		0	0	1	2	2	3	5	FINALS	14.9	5
Kelsey Dowds	GAU	2003	109		0	0	0	0	3	8	6	FINALS	14.5	6
Caitlin Bouwer	GAU	2007	049	0 %	1	1	2	3	3	4	7	QUALIS	39.8	7
Mila Blaine	WC	2007	064	4:	1	1	2	5	3	4	8	QUALIS	39.6	8
Dominique Sweeney	KZN	2007	053		1	1	1	1	2	4	9	QUALIS	29.8	9

Ariane Janata-Burns	WC	2006	047	2	6	3	8	4	4	2	FINALS	64.5	
Tegwen Oates	WC	2003	014	1.	4	2	8	4	21	3	FINALS	43.1	
Cara Pepler	WC	2005	027	1	1	1	1	3	6	4	FINALS	34.7	
Beatrix Mills	WC	2004	016	0	0	1	2	2	3	5	FINALS	14.9	
Kelsey Dowds	GAU	2003	109	0	0	0	0	3	8	6	FINALS	14.5	
Caitlin Bouwer	GAU	2007	049	1	1	2	3	3	4	7	QUALIS	39.8	
Mila Blaine	WC	2007	064	1	1	2	5	3	4	8	QUALIS	39.6	
Dominique Sweeney	KZN	2007	053	1	1	1	1	2	4	9	QUALIS	29.8	
Shakira Fredericks	WC	2007	061	1	1	1	1	2	4	9	QUALIS	29.8	
Chanique Reinhardt	MPU	1995	002	0	0	2	5	3	7	11	QUALIS	29.4	

GAU

KZN

IND

EC

IND

KZN



2023 SANCF Nationals

29th September to 3rd October

OPEN (U17/U19/Senior)								→ /[K\\\\\\\\\\\\\\\\\\\\\\\\\\\\\\\\\\\\						j
2010/2014					ТОР		Zone 2		Zone 1		Position	CLIMBING		2
Athlete Name	Province	2010/2011 YOB	Number		Т#	T Atmp	Z2 #	Z2 Atmp	Z1 #	Z1 Atmp			SCORE	RANK
Luke Eberhard	WC	2003	108		3	7	4	16	4	14	1	FINALS	83.8	1
Jack Burningham	WC	2004	019		3	20	3	19	4	21	2	FINALS	78.2	2
Nicholas Allan	WC	2007	052		2	7	2	5	3	6	3	FINALS	54.5	3
Tony Flynn	WC	2000	007		1	6	3	15	4	13	4	FINALS	48.8	4
Alistair Stubbs	GAU	2002	009		1	3	2	7	4	16	5	FINALS	43.8	5
Fayzan Adroos	GAU	2006	045		0	0	0	0	3	16	6	FINALS	13.7	6
Damien Blokker	WC	2000	006		2	3	4	5	4	5	7	QUALIS	69.9	7
Josh Greaves	GAU	2000	005		2	4	4	4	4	4	8	QUALIS	69.8	8
Luke Westman	GAU	2005	029		2	3	4	8	4	6	9	QUALIS	69.6	9
Ethan Pearman	GAU	2003	013		2	2	3	4	3	4	10	QUALIS	59.9	10
Tiaan le Roux	WC	2007	063		2	3	3	3	3	6	11	QUALIS	59.9	10
Seth Donald	WC	2005	033		2	11	3	12	3	12	12	QUALIS	59.1	12
Sebastian van Wyk	GC	2006	035		1	3	3	8	3	4	13	QUALIS	49.4	13
Joe Johnson	EC	2006	034		1	1	3	13	4	10	14	QUALIS	49.0	14
John Stucken	EC	2007	050		1	4	3	13	4	12	15	QUALIS	48.9	15
Kai Samuelsson	WC	2005	031		1	1	3	6	3	5	16	QUALIS	44.7	16
Joseph Gibbon	WC	2005	026		1	1	3	7	3	5	17	QUALIS	44.6	17
Jordan Purdy	IND	2005	022		1	4	3	10	3	7	18	QUALIS	44.3	18
Nicolaus Stewart	EC	2007	062		1	2	3	12	3	8	19	QUALIS	44.1	19
Daniel Ryan Hill	IND	2005	025		1	1	2	3	3	5	20	QUALIS	39.8	20
Samuel Nel	EC	2005	020		1	2	2	5	3	6	21	QUALIS	39.7	21
Haddon Gooch	IND	2005	030		1	5	2	10	3	11	22	QUALIS	39.1	22
Ferdinand Weich	GAU	2007	051		1	5	2	10	3	12	23	QUALIS	38.9	23
Marnus Lombard	WC	2007	056		1	4	2	11	2	13	24	QUALIS	37.9	24
Michael McGowan	IND	2006	037		1	2	1	1	3	4	25	QUALIS	34.8	25
Tatenda Sibanda	WC	2004	015		1	2	2	7	2	6	26	QUALIS	34.5	26
Stephen Bartleet	WC	2006	043		1	4	2	9	2	7	27	QUALIS	34.3	27
Meshailin Govinden	KZN	2005	028		1	5	1	5	2	6	28	QUALIS	29.6	28
Leon Lombard	WC	2007	055		0	0	2	2	1	4	29	QUALIS	24.7	29
Victor Ellis	GAU	2006	046		0	0	2	10	3	13	30	QUALIS	23.9	30
Nkosinathi Cele	KZN	2006	040		0	0	1	3	2	3	31	QUALIS	14.8	31
Zarier Bardien	WC	1997	004		0	0	11	2	2	4	31	QUALIS	14.8	31
Mohammed Razeen Suleman	KZN	2007	054		0	0	1	3	2	9	33	QUALIS	14.3	33
Ethan Vernon	KZN	2004	018		0	0	1	10	2	8	34	QUALIS	14.0	34
Thomas Steward	KZN	2006	041		0	0	1	11	1	9	35	QUALIS	9.0	35
Cole Daniel Crause	KZN	2007	059		0	0	0	0	1	4	36	QUALIS	4.7	36
Jason Eramus	KZN	2006	038		0	0	0	0	1	4	36	QUALIS	4.7	36
Anesu Chipindu	KZN	2006	039		0	0	0	0	1	5	38	QUALIS	4.6	38
Carson Graham	KZN	2006	048		0	0	0	0	0	0	39	QUALIS	0.0	39